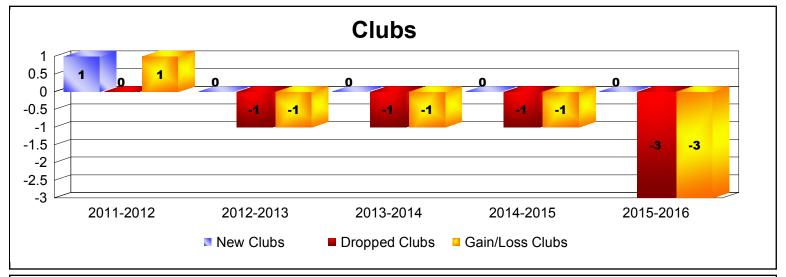
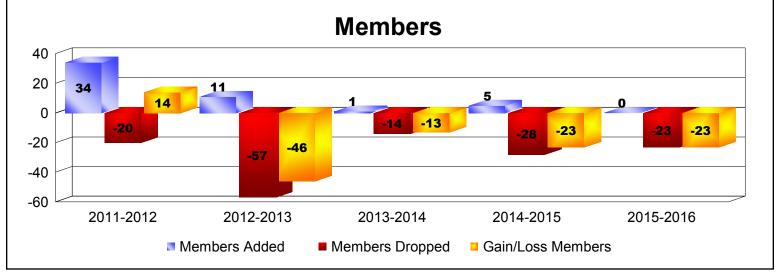
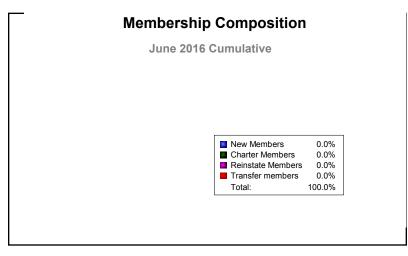
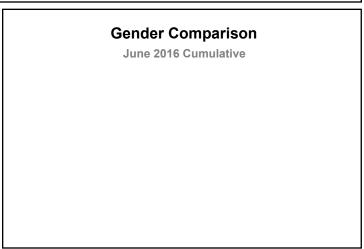
Disbanded DistrictsAs of June 2016 Cumulative

Year	New Clubs	Dropped Clubs	Gain/ Loss Clubs	New Members	Charter Members	Reinstate Members	Transfer Members	Total Member Added	Total Members Dropped	Gain/ Loss Members
2011-2012	1	0	1	10	24	0	0	34	-20	14
2012-2013	0	-1	-1	9	2	0	0	11	-57	-46
2013-2014	0	-1	-1	1	0	0	0	1	-14	-13
2014-2015	0	-1	-1	5	0	0	0	5	-28	-23
2015-2016	0	-3	-3	0	0	0	0	0	-23	-23
Average	0	-1	-1	5	5	0	0	10	-28	-18









MBR0065 Page 1 of 1 9/15/2016 10:41:19AM